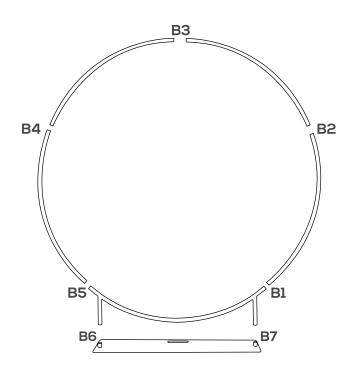
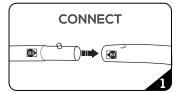
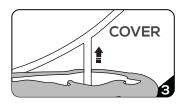
EZ EXTEND ROUND FABRIC DISPLAY

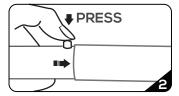




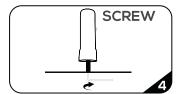
Connect numbered tubes together.



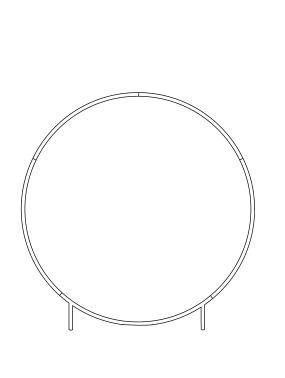
Pull graphic up from bottom of frame and close zippers.

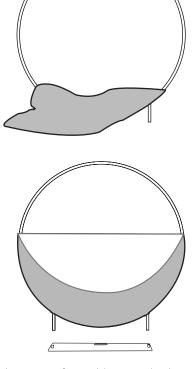


Push button down and insert tube.



Screw legs into base.







Set up frame, snap tubes together.

Drape bottom of graphic over the bottom of the frame. Thread the "legs" through and insert them into the base. Pull graphic halfway up the frame.

Close zipper over the top of the frame.